: Society Online:

https://www.echonet.in/HousingsocietyOnLine.aspx Email: echonetin@yahoo.in

Website for Manager

: Master Record:

1. Create Charges

Head

- 2. Expenditure
- 3. Create
- Property Detail 4. Create
- Member Database
- 5. Assign
- Charges for Auto Billing for
- Members
- 6. Assign Late Charges
- 7. Create Non
- Member Group 8. Create Non
- Member
- Database 9. Assign PWD to
- Member
- : Bill: 10. Bill Creation
- Single 11. Bill Creation
- Auto : Transaction:
- 12. Transaction
- 13. Bank
- Transaction 14. Cash
- Transaction
- :Complaint:
- 15. Complaint Register

: Other Record:

- 16. Employee 17. Tenant
- 18. Vehicle
- Information 19. Item Record
- 20. Visitor
- Record 21. Imp Phone
- : Inquiry:
- 22. Member List
- 23. Member **Balance Report**
- 24. Member Bill
- Report
- 25. Member Bill / Receipt Report
- 24. Member Transaction
- Report
- 25. Non Member Transaction
- Report
- 26. Transaction 27. Receipt
- 28. Payment
- 29. Visitor
- 30. Upload Short Information
- 31. Upload
- Document

Website for Members

- 1. Member List
- 2. Vehicle
- 3 Bill
- 4. Receipt
- 5. Information 6. Important
- Phone
- 7. Download
- Document 8. Complaint
- 9. Complaint
- Status
- 10. Entry Important Phone

Android App for Members

- 1. Member List
- 2. Vehicle
- 3 Bill
- 4. Receipt 5. Information
- 6. Important
- Phone
- 7. Download
- Document
- 8. Complaint
- 9. Complaint
- Status
- 10. Entry Important Phone

(Person not in position of Android Mobile , can use Website)

Website for Security

- 1. Member List
- 2. Visitor
- 3. Parking Information

Android App for Security

- 1. Click photo of visitor
- 2 Select
- Property
- 3. Save Entry / Exit
- 4. List of visitors 5. SMS will be
- sent to property owner and visitor.
- 6. Owner can view, visitor details, using Android App and website.

QR Code for Security



1. QR code can be scanned by visitor, enter details using own mobile.

1. Member List

Android

App

for Pool

For Society Manager:

User Id : my Password: my

For Society Members:

User Id: user Password: user

For Security:

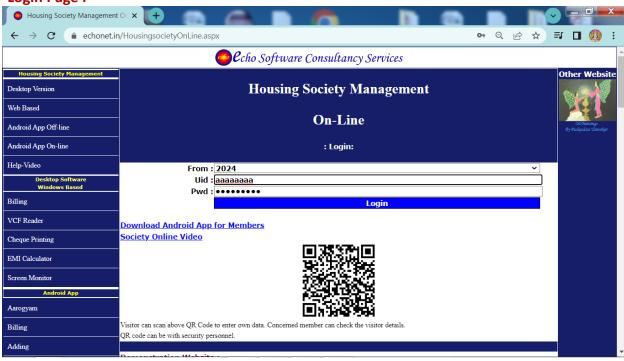
User Id: mysecurity Password: mysecurity

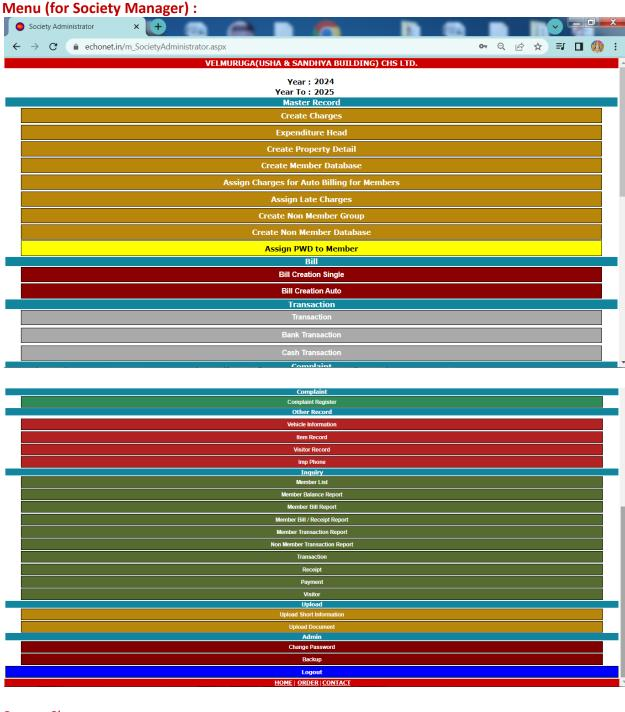
For Pool / Club House: User Id: mypool Password: mypool

To get User ID and Password: Email to: echonetin@yahoo.in

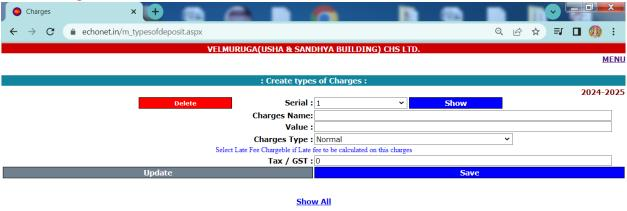
How to operate Society Online (Website)

Login Page:



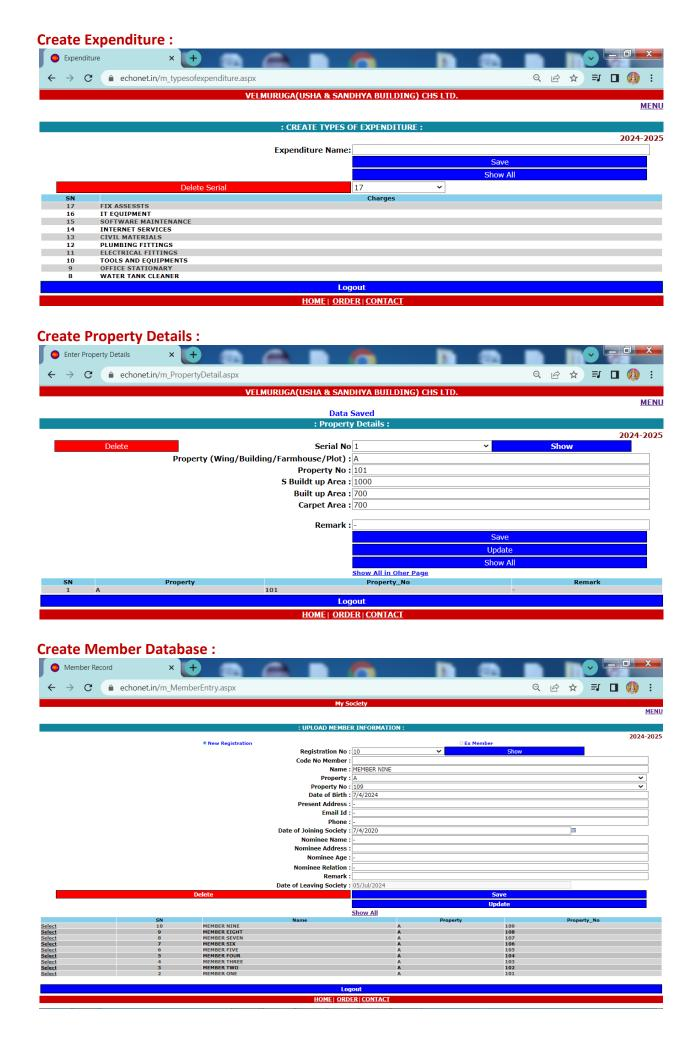


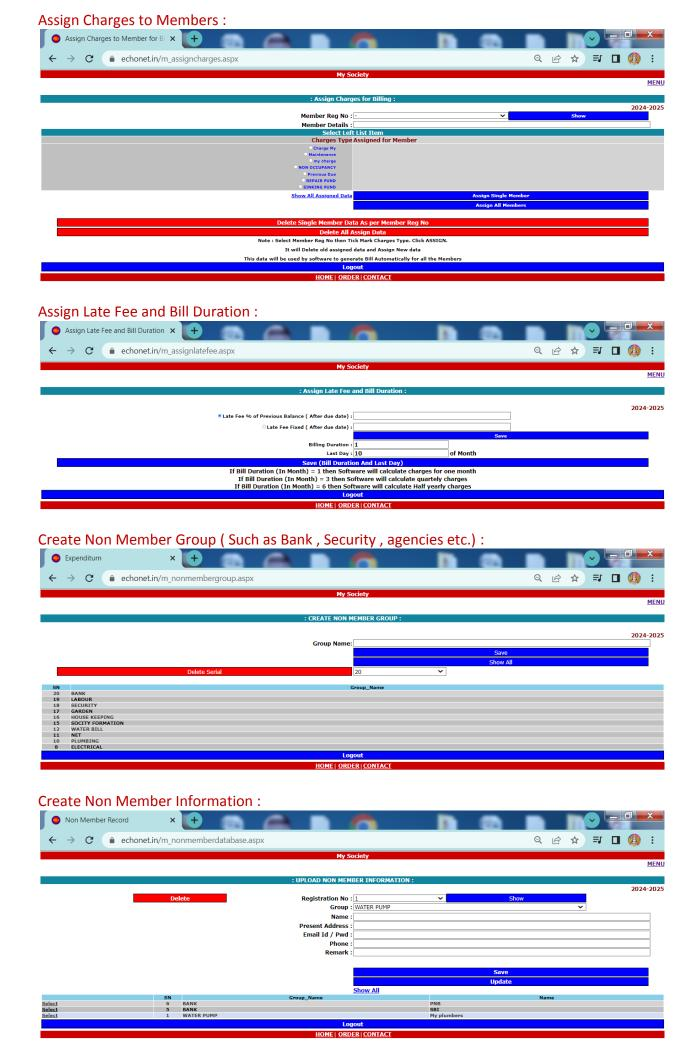
Create Charges:



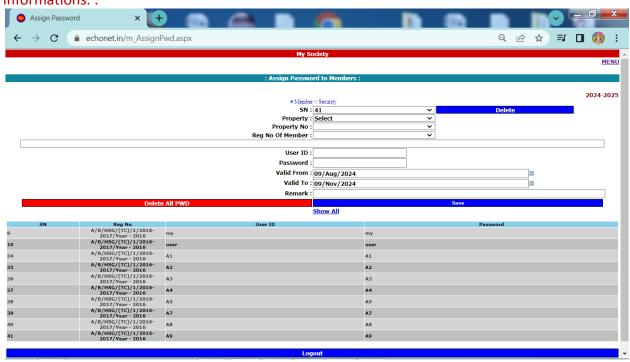
| SN | Charges | Value | Remark | Tax/GST |
|----|---------------|-------|------------------|---------|
| 1 | Maintenance | 1000 | GENERAL | 1 |
| 2 | SINKING FUND | 0 | CalculateLateFee | 0 |
| 3 | REPAIR FUND | 0 | CalculateLateFee | 0 |
| 4 | NON OCCUPANCY | 0 | CalculateLateFee | 0 |
| 5 | my charge | 200 | CalculateLateFee | 1 |
| 6 | Charge My | 500 | CalculateLateFee | 1 |

| Logout | |
|------------------------|--|
| | |
| HOME ORDER CONTACT | |
| | |

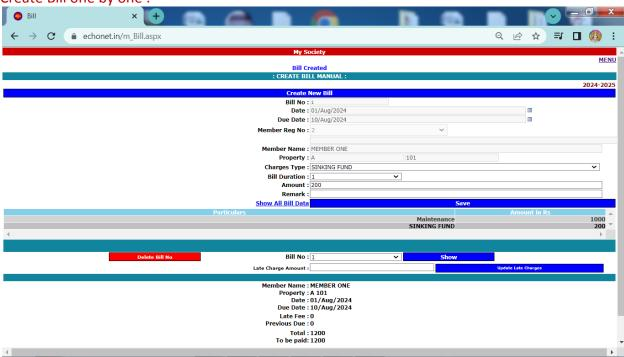





Assign Password to all society members , so that they can use website / Android App to check informations. :





Create Bill one by one:







HOME | ORDER | CONTACT










2024-2025



Note: Fill all data of Master Record, prior to make any Bill / Transaction.